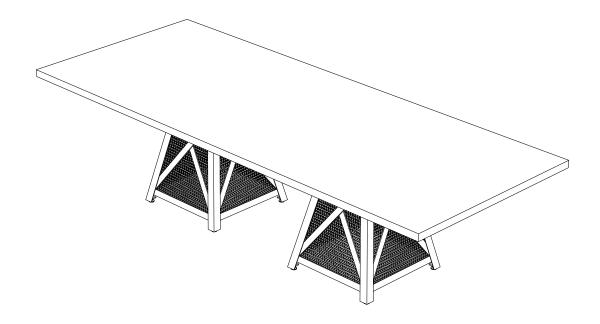
# INDUSTRIAL CONFERENCE TABLE

**Assembly Instructions** 



### Thank you for your purchase!

This furniture is uniquely and individually fabricated. For this reason, your furniture is pre-assembled and labeled before shipping. Labels are marked on the underside of the furniture. Most furniture is then deconstructed prior to shipping. Pieces that uniquely correspond can typically be found on the same pallet.

Assembly is best completed by keeping the pieces that correspond together. Clear your work area of anything that could scratch furniture surfaces. If possible, cover your work area with a clean, soft blanket. Carefully flip any wooden tops over and inspect the bottom sides for markings.

Match legs, flat brackets, etc.
to the appropriate labels.

If you need further assistance of any kind, please contact: 888-442-8242 hello@cubicles.com

# **HARDWARE**

Screws are shown actual size. You may receive extra hardware with your unit.

### **Tools Required**

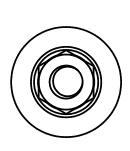
14-10 LAG BOLT **QTY: 18** 

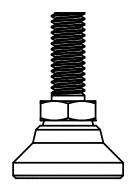




#3 Square Drive

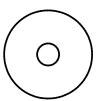
4 LEVELING FOOT QTY: 8





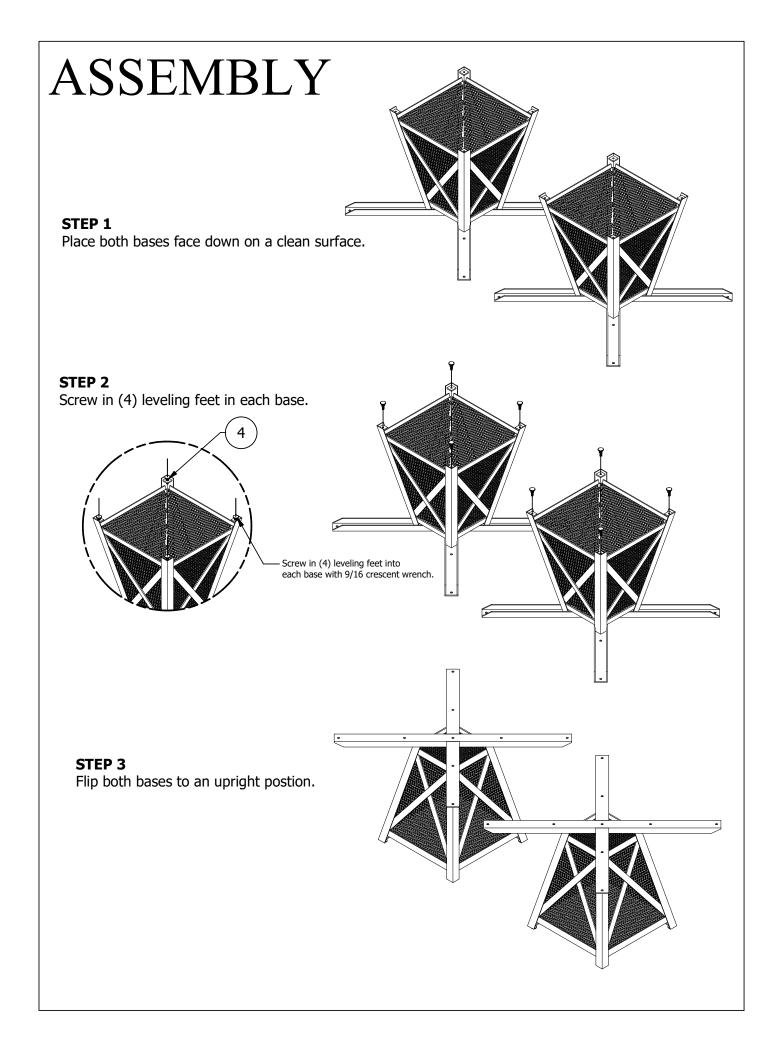
9/16 Crescent Wrench

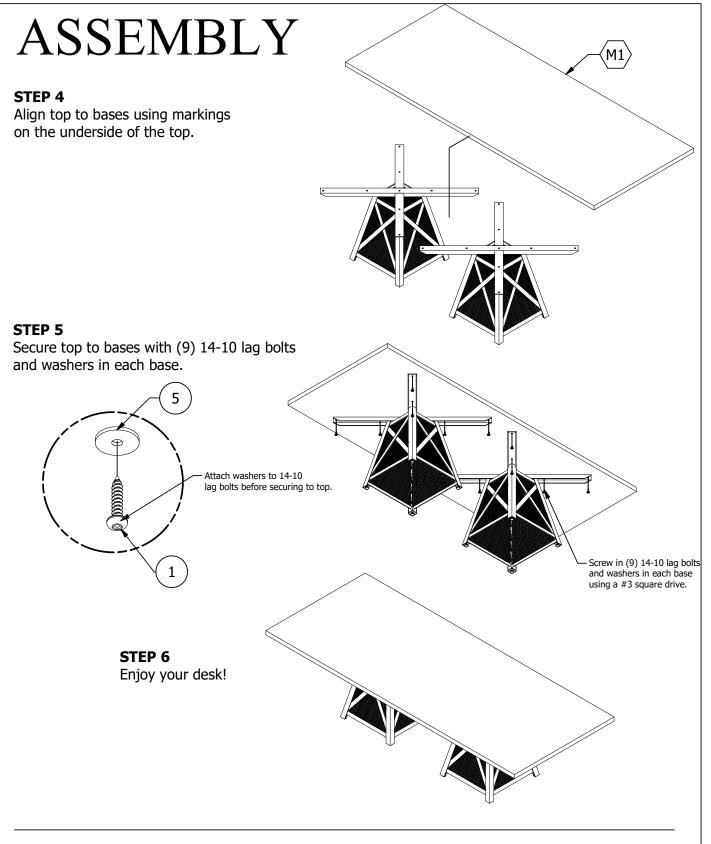
WASHER QTY: 18





# **PARTS** DOVER BASE DOVER BASE MAIN TOP





## CARE INSTRUCTIONS

To care for either wooden or metal surfaces of these products, gently wipe with a soft cloth dampened with water and a mild dishwashing liquid. Once satisfied, dry with a soft cloth.